OSRAM BPW 21 **Datasheet**





Metal Can TO39 Ambient Light Sensor

BPW 21

Silicon Photodiode for the Visible Spectral Range





Applications

- Factory Automation

Features

- Package: hermetically sealed
- ESD: 2 kV acc. to ANSI/ESDA/JEDEC JS-001 (HBM)
- Especially suitable for applications from 350 nm to 820 nm
- Adapted to human eye sensitivity (V_x)
- Package similar to TO-5



Ordering Information

Туре	Photocurrent ¹⁾ $E_{v} = 1000 \text{ lx; Std. Light A; V}_{R} = 5 \text{ V}$ I_{P}	Photocurrent typ. $E_v = 1000 \text{ lx}$; Std. Light A; $V_R = 5 \text{ V}$ I_P	Ordering Code
BPW 21	≥ 5.5 µA	18 μΑ	Q62702P0885



Maximum Ratings

T_A = 25 °C

Parameter	Symbol		Values
Operating Temperature	T _{op}	min.	-40 °C
	σp	max.	80 °C
Storage temperature	T _{stg}	min.	-40 °C
	Sig	max.	80 °C
Reverse voltage	V_R	max.	10 V
Total power dissipation	P _{tot}	max.	250 mW
ESD withstand voltage acc. to ANSI/ESDA/JEDEC JS-001 (HBM)	V_{ESD}	max.	2 kV



Characteristics

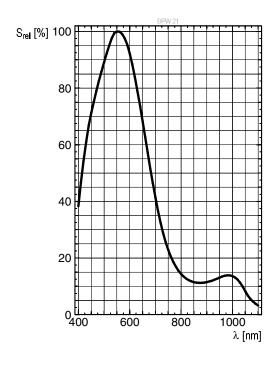
T_A = 25 °C

Parameter	Symbol		Values	
Spectral sensitivity V _R = 5 V; Std. Light A; T=2856 K	S	min. typ.	5.5 nA/lx 18 nA/lx	
Wavelength of max sensitivity	$\lambda_{_{\text{S max}}}$	typ.	550 nm	
Spectral range of sensitivity	λ _{10%}	typ.	350 820 nm	
Radiant sensitive area	А	typ.	7.45 mm²	
Dimensions of active chip area	LxW	typ.	2.73 x 2.73 mm x mm	
Half angle	φ	typ.	55 °	
Dark current V _R = 5 V	I _R	typ. max.	0.17 nA 30 nA	
Dark current V _R = 10 mV	I _R	typ. max.	40 pA 200 pA	
Open-circuit voltage $E_v = 1000 \text{ lx}$; Std. Light A; $V_R = 0 \text{ V}$	V _o	typ.	340 mV	
Short-circuit current $E_v = 1000 \text{ lx}$; Std. Light A; $V_R = 0 \text{ V}$	I _{sc}	typ.	17.5 µA	
Rise time $V_R = 5 \text{ V}; R_L = 1 \text{ k}\Omega; \lambda = 550 \text{ nm}$	t,	typ.	1.5 µs	
Fall time $V_R = 5 \text{ V}; R_L = 1 \text{ k}\Omega; \lambda = 550 \text{ nm}$	t _f	typ.	1.5 µs	
Forward voltage I _F = 100 mA; E = 0	V_{F}	typ.	1.2 V	
Capacitance $V_R = 0 \text{ V}; f = 1 \text{ MHz}; E = 0$	C _o	typ.	48 pF	
Temperature coefficient of voltage	TC _v	typ.	-2.6 mV / K	
Temperature coefficient of short-circuit current $\lambda = 550 \text{ nm}$	TC _I	typ.	-0.05 % / K	
Noise equivalent power $V_R = 5 \text{ V}; \lambda = 550 \text{ nm}$	NEP	typ.	0.074 pW / Hz ^{1/2}	
Detection limit $V_R = 5 \text{ V}; \lambda = 850 \text{ nm}$	D*	typ.	3.7e12 cm x Hz ^{1/2} / W	



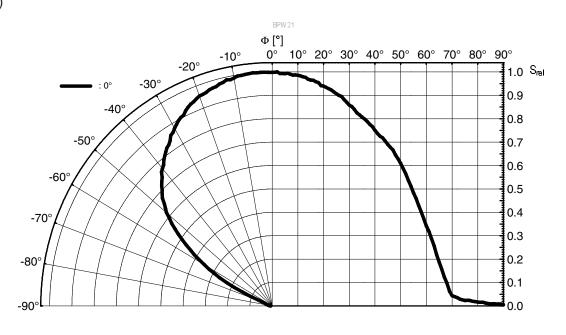
Relative Spectral Sensitivity 2), 3)

 $S_{rel} = f(\lambda)$



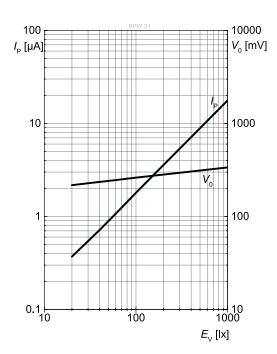
Directional Characteristics 2), 3)

 $S_{rel} = f(\phi)$

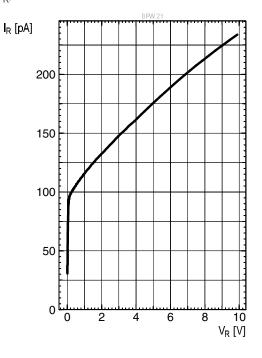


Photocurrent/Open-Circuit Voltage 2), 3) Dark Current 2), 3)

$$I_P (V_R = 5 V) / V_O = f (E_v)$$

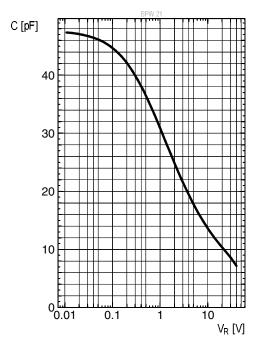


$$I_R = f(V_R); E = 0$$



Capacitance 2), 3)

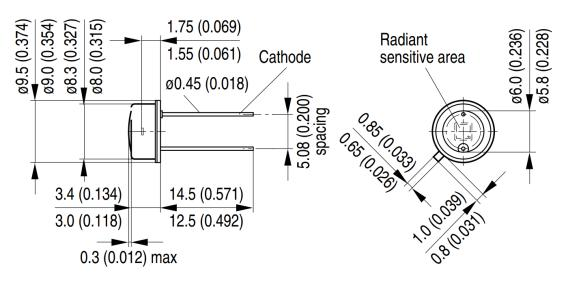
C = f (
$$V_R$$
); f = 1MHz; E = 0; T_A = 25°C





Dimensional Drawing 4)

Chip position



GMOY6011

Further Information:

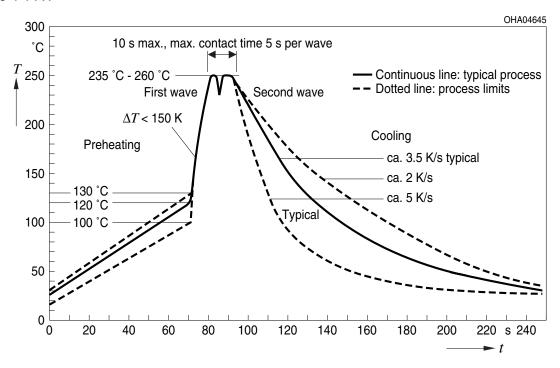
Approximate Weight: 855.0 mg

Package marking: Cathode



TTW Soldering

IEC-61760-1 TTW



Notes

Subcomponents of this device contain, in addition to other substances, metal filled materials including silver. Metal filled materials can be affected by environments that contain traces of aggressive substances. Therefore, we recommend that customers minimize device exposure to aggressive substances during storage, production, and use. Devices that showed visible discoloration when tested using the described tests above did show no performance deviations within failure limits during the stated test duration. Respective failure limits are described in the IEC60810.

For further application related information please visit www.osram-os.com/appnotes



Disclaimer

Attention please!

The information describes the type of component and shall not be considered as assured characteristics. Terms of delivery and rights to change design reserved. Due to technical requirements components may contain dangerous substances.

For information on the types in question please contact our Sales Organization.

If printed or downloaded, please find the latest version on our website.

Packing

Please use the recycling operators known to you. We can also help you – get in touch with your nearest sales office. By agreement we will take packing material back, if it is sorted. You must bear the costs of transport. For packing material that is returned to us unsorted or which we are not obliged to accept, we shall have to invoice you for any costs incurred.

Product and functional safety devices/applications or medical devices/applications

Our components are not developed, constructed or tested for the application as safety relevant component or for the application in medical devices.

Our products are not qualified at module and system level for such application.

In case buyer – or customer supplied by buyer – considers using our components in product safety devices/ applications or medical devices/applications, buyer and/or customer has to inform our local sales partner immediately and we and buyer and /or customer will analyze and coordinate the customer-specific request between us and buyer and/or customer.



Glossary

- Photocurrent: The photocurrent values are measured (by irradiating the devices with a homogenous light source and applying a voltage to the device) with a tolerance of ±11 %.
- 2) Typical Values: Due to the special conditions of the manufacturing processes of semiconductor devices, the typical data or calculated correlations of technical parameters can only reflect statistical figures. These do not necessarily correspond to the actual parameters of each single product, which could differ from the typical data and calculated correlations or the typical characteristic line. If requested, e.g. because of technical improvements, these typ. data will be changed without any further notice.
- 3) **Testing temperature:** TA = 25°C (unless otherwise specified)
- 4) Tolerance of Measure: Unless otherwise noted in drawing, tolerances are specified with ±0.1 and dimensions are specified in mm.



Revision	History
----------	----------------

Version	Date	Change
1.4	2022-06-07	Characteristics Electro - Optical Characteristics (Diagrams) New Layout
1.5	2023-01-24	Brand Applications



EU RoHS and China RoHS compliant product 此产品符合欧盟 RoHS 指令的要求; 按照中国的相关法规和标准, 不含有毒有害物质或元素。

Published by ams-OSRAM AG

Tobelbader Strasse 30, 8141 Premstaetten, Austria Phone +43 3136 500-0 ams-osram.com © All rights reserved



